

87045 LIMOGES Cedex

Telephone number: +33 (0)5 55 06 87 87 - Fax: +33 (0)5 55 06 88 88

Maintained contact control auxiliary for pulse operated latching relay

Catalogue number(s): 4 124 37



CONTENTS	PAGES
1. Description, usage	1
2. Range	1
3. Dimensions	1
4. Positioning - Connection	1
5. General characteristics	2
6. Compliance and Approvals	3

1. DESCRIPTION - USE

Technology:

. Changeover contact

Use

. For controlling a pulse operated latching relay via a maintained contact such as a switch, time switch, timed relay, etc.

2. RANGE

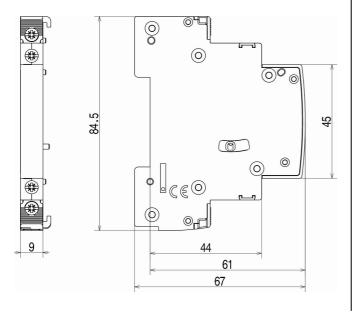
Maintained contact control auxiliary:

. Catalogue number 4 124 37: for Legrand modular pulse operated latching relays catalogue number 4 12x xx

Nominal voltage:

- . U = 230 V~
- . Compatible with all pulse operated latching relays catalogue number 4 12x xx with 12V \sim , 24V \sim , 48V \sim and 230V \sim control voltage

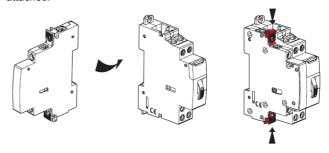
3. DIMENSIONS



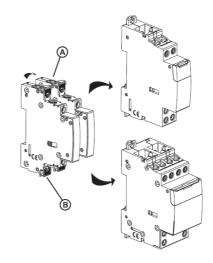
4. POSITIONING - CONNECTION

Assembly:

- . Installed on the left of the Legrand modular pulse operated latching relays catalogue numbers 4 12x xx.
- . Tool-free fitting using plastic clips on the product to which it is attached.



- . 1 auxiliary catalogue number 4 124 37 maximum per pulse operated latching relay.
- . Option of adding two auxiliaries per pulse operated latching relay, a control auxiliary per maintained contact catalogue number
- 4 124 37 (A) and an auxiliary signalling contact catalogue number 4 124 29 (B). In this case the control auxiliary Cat. No. 4 124 37 must be placed directly next to the pulse operated latching relay.



Technical data sheet: F01329EN/00 Updated Created on: 31/07/12

Maintained contact control auxiliary for pulse operated latching relay

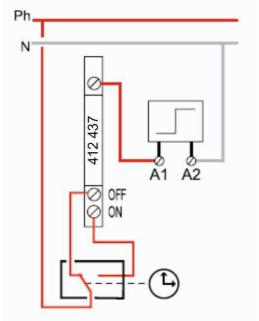
Catalogue number(s): 4 124 37

4. POSITIONING - CONNECTION (continued)

Installation software:

. XL PRO

Wiring diagram:



Operating position:

. Vertical, horizontal, flat (all positions)

Mounting:

. On symmetrical EN 60.715 rail or DIN 35 rail via the device to which it is attached

Recommended tools:

. For the terminal screws: insulated or non-insulated screwdriver, Pozidriv no. 1 or with a 4 mm blade.

Connection:

- . Terminals protected against direct contact (IP 20 wired device)
- . Cage terminals, with disengageable or captive screws
- . Terminal depth: 8 mm
- . Terminal capacity:
- 1 flexible cable (with or without gland) or rigid cable 2.5 mm² in size

or

- 2 flexible cables (with or without gland) or rigid cables
 1.5 mm² in size
- . Screw heads: slotted head and Pozidriv
- . Tightening torques: recommended = 0.8 Nm

min. = 0.4mN/max. = 1.2 Nm

Degree of protection:

- . Terminal protection class against direct contact: IP2x (wired device) in accordance with standards IEC 529, EN 60529 and NF C 20-010 $\,$
- . Front panel protection class against direct contact: IP3XD
- . Class II, front panel with faceplate

Technical data sheet: F01329EN/00

. Protection class against mechanical impact IK04 in accordance with standards NF EN 50-102/NF C 20-015 (June 1995)

Resistance to tremors:

. No change in the status of the contacts during the "resistance to tremors" test as defined by the standard EN 60898.

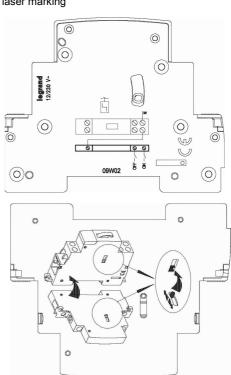
5. GENERAL CHARACTERISTICS

Marking:

. Front panel by indelible pad printing



. Side by laser marking



Rated operating voltage:

. Ue = 230 V~

Operating voltages:

. 12 V, 24 V, 48 V, 230 V - 50/60 Hz

Rated insulation voltage (Ui):

. 250 V~

Dielectric strength:

. 2000 V

Rated impulse withstand voltage:

U imp = 4 kV

Rated operating frequency:

. 50/60 Hz

Updated Created on:
on: 31/07/12

Maintained contact control auxiliary for pulse operated latching relay

Catalogue number(s): 4 124 37

5. GENERAL CHARACTERISTICS (continued)

Average weight per device:

. 0.035 kg

Volume and packaging:

- . Packaged volume: 2 dm3
- . Unit packaging

Enclosure material:

. Polyamide

Plastic material characteristics:

- . Resistance to incandescent wire for 30 seconds at 960°C in accordance with IEC 695-2-1
- . Self-extinguishing in accordance with UL94 V0/V1

Impact of height:

. No impact up to 4,000 m

Sinusoidal vibration resistance (in accordance with IEC 68.2.6):

- . Axis: x, y, z
- . Frequency: 10 to 55 Hz for 30 minutes
- . Acceleration: 3 g (1 g = 9.81 m.s⁻²)

6. COMPLIANCE AND APPROVALS

Classification in accordance with Appendix Q: (standard IEC/EN 60947-1)

. Category F

Inter alia: temperature test range -25°C/+70°C, vibration test 2 Hz to 13.2 Hz with ± 1 mm movement, 13.2 Hz to 100 Hz acceleration ± 0.7 g, salt spray in accordance with IEC 60068-2-52

Respect for the environment – Compliance with European Union Directives:

- . Compliance with Directive 2002/95/EC of 27/01/03 known as "RoHS" which provides for a restriction on the use of dangerous substances such as lead, mercury, cadmium, hexavalent chromium and polybrominated biphenyl (PBB) and polybrominated diphenyl ether (PBDE) brominated flame retardants from 1st July 2006
- . Compliance with the Directive 91/338/EEC of 18/06/91 and decree 94-647 of 27/07/04

Plastic materials:

. Zero halogen plastic materials.

Technical data sheet: F01329EN/00

. Labelling of parts compliant with ISO 11469 and ISO 1043.

Packaging:

. Design and manufacture of packaging compliant with decree 98-638 of 20/07/98 and Directive 94/62/EC

Updated Created on:
on: 31/07/12