
Product Environmental Profile

ODACE COMBI FLUSH PIN EARTH SO + USB C

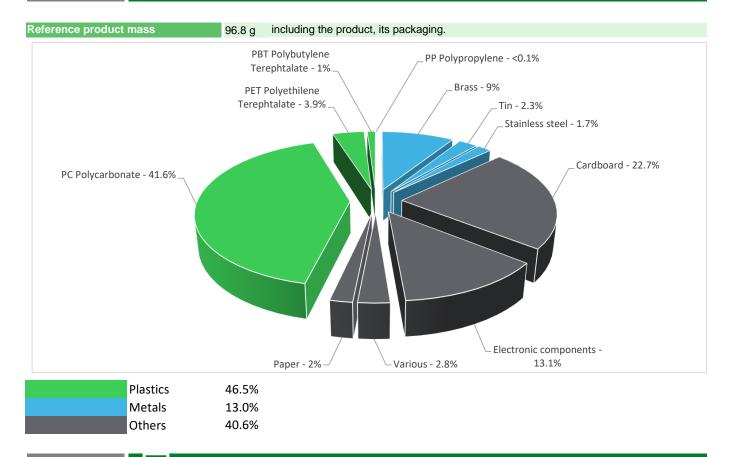




General information

Representative product	ODACE COMBI FLUSH PIN EARTH SO + USB C - S520089					
Description of the product	The main function of Odace combi socket outlet and USB is to allow users to connect and disconnect the plug of an electrical load and the source of a signal from a network.					
Functional unit	Connect/Disconnect the plug & USB during 20 years. - a load consuming 16A under a voltage of 250V while protecting the user from direct contact with live parts and with a protection class IP40 in accordance with the standard IEC 60529 and IK04 in accordance with the standard IEC 62262. - a USB 2.1A under a voltage of 5V with IK04 protection in accordance with the standard IEC 62262.					

Constituent materials



Substance assessment

Products of this range are designed in conformity with the requirements of the RoHS directive (European Directive 2011/65/EU of 2 January 2013, amended in March 2015, 2015/863/EU and in November 2017, 2017/2102/EU) and do not contain, or only contain in the authorised proportions, lead, mercury, cadmium, hexavalent chromium or flame retardants (polybrominated biphenyls - PBB, polybrominated diphenyl ethers – PBDE), Bis (2-ethylhexyl)phthalate - DEHP, Benzyl butyl phthalate– BBP, Dibutyl phthalate - DBP, Diisobutyl phthalate - DIBP) as mentioned in the Directive.

Details of ROHS and REACH substances information are available on the Schneider-Electric Green Premium website http://www2.schneider-electric.com/sites/corporate/en/products-services/green-premium/green-premium.page

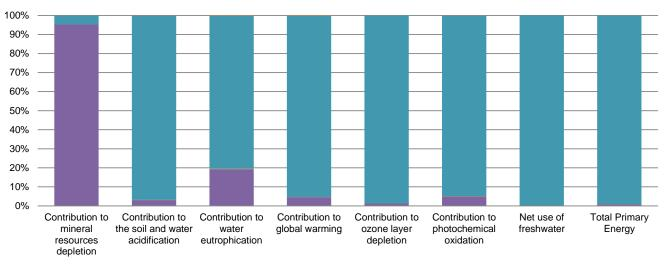
Additional environmental information

The Ol	DACE COMBI FLUSH PIN EARTH SO + USB C presents the following relevent environmental aspects					
Manufacturing	Manufactured at a Schneider Electric production site ISO14001 certified					
	Weight and volume of the packaging optimized, based on the European Union's packaging directive					
Distribution	Packaging weight is 27 g, consisting of cardboard (79.38%), PET (13.50%), paper (7.08%), PP (0.04%)					
	Product distribution optimised by setting up local distribution centres					
Installation	The product does not require special installation procedure and requires little to no energy to install. The disposal of the packaging materials are accounted during the installation phase (including transport to disposal).					
Use	The product does not require special maintenance operations.					
	End of life optimized to decrease the amount of waste and allow recovery of the product components and materials					
	This product contains electronic card (19.3g) that should be separated from the stream of waste so as to optimize end- of-life treatment.					
End of life	The location of these components and other recommendations are given in the End of Life Instruction document whis available on the Schneider-Electric Green Premium website					
http://www2.schneider-electric.com/sites/corporate/en/products-services/green-premium/green-premium.p						
	Recyclability potential: 17% Based on "ECO'DEEE recyclability and recoverability calculation method" (version V1, 20 Sep. 2008 presented to the French Agency for Environment and Energy Management: ADEME).					

\mathcal{O} Environmental impacts

Reference life time	See PSR years					
Product category	Combination of functions					
Installation elements	No special components needed					
The product is in Active mode 50% of the time with a power use of 0.25W and in OFF mode 50 with a power use of 0.0W for 20 years. Use scenario						
	The product is in Active mode 3 time with a power use of 0.075	use of 1.5W and in Standl	by mode 70% of the			
Geographical representativeness	France					
Technological representativeness	The Modules of Technologies such as material production, manufacturing process and transport technology used in this PEP analysis (LCA-EIME in this case) are Similar and representative of the actual type of technologies used to make the product in production.					
	Manufacturing	Installation	Use	End of life		
Energy model used	Manufacturing plant: Puente La Reina (Spain)	Electricity grid mix; AC; consumption mix, at consumer; 230V; FR	Electricity grid mix; AC; consumption mix, at consumer; 230V; FR	Electricity grid mix; AC; consumption mix, at consumer; 230V; FR		

Compulsory indicators		ODACE CON	IBI FLUSH PIN E	ARTH SO + US	B C - S520089)	
Impact indicators	Unit	Total	Manufacturing	Distribution	Installation	Use	End of Life
Contribution to mineral resources depletion	kg Sb eq	1.25E-04	1.19E-04	0*	0*	5.83E-06	0*
Contribution to the soil and water acidification	kg SO ₂ eq	4.60E-02	1.42E-03	5.70E-05	6.68E-06	4.45E-02	2.63E-05
Contribution to water eutrophication	kg PO₄ ³⁻ eq	5.06E-03	9.75E-04	1.31E-05	2.68E-06	4.05E-03	1.07E-05
Contribution to global warming	kg CO ₂ eq	1.26E+01	5.81E-01	1.25E-02	1.63E-03	1.20E+01	2.98E-02
Contribution to ozone layer depletion	kg CFC11 eq	1.73E-05	2.23E-07	0*	0*	1.71E-05	0*
Contribution to photochemical oxidation	$kg C_2H_4 eq$	2.72E-03	1.35E-04	4.07E-06	5.02E-07	2.57E-03	2.41E-06
Resources use	Unit	Total	Manufacturing	Distribution	Installation	Use	End of Life
Net use of freshwater	m3	2.83E+02	0*	0*	0*	2.83E+02	0*
Total Primary Energy	MJ	1.10E+03	8.76E+00	1.77E-01	0*	1.09E+03	1.18E-01



■ Manufacturing ■ Distribution ■ Installation ■ Use ■ End of life

Optional indicators		ODACE CON	IBI FLUSH PIN E	ARTH SO + US	B C - S52008)	
Impact indicators	Unit	Total	Manufacturing	Distribution	Installation	Use	End of Life
Contribution to fossil resources depletion	MJ	1.43E+02	5.07E+00	1.75E-01	2.01E-02	1.37E+02	9.58E-02
Contribution to air pollution	m³	4.90E+02	9.01E+01	5.31E-01	8.94E-02	3.98E+02	8.63E-01
Contribution to water pollution	m³	6.95E+02	8.57E+01	2.05E+00	2.35E-01	6.05E+02	1.49E+00
Resources use	Unit	Total	Manufacturing	Distribution	Installation	Use	End of Life
Use of secondary material	kg	4.88E-02	4.88E-02	0*	0*	0*	0*
Total use of renewable primary energy resources	MJ	7.95E+01	3.68E-01	0*	0*	7.91E+01	0*
Total use of non-renewable primary energy resources	MJ	1.02E+03	8.39E+00	1.76E-01	0*	1.01E+03	1.18E-01
Use of renewable primary energy excluding renewable primary energy used as raw material	MJ	7.94E+01	2.81E-01	0*	0*	7.91E+01	0*
Use of renewable primary energy resources used as raw material	MJ	8.74E-02	8.74E-02	0*	0*	0*	0*
Use of non renewable primary energy excluding non renewable primary energy used as raw material	MJ	1.02E+03	7.71E+00	1.76E-01	0*	1.01E+03	1.18E-01
Use of non renewable primary energy resources used as raw material	MJ	6.73E-01	6.73E-01	0*	0*	0*	0*
Use of non renewable secondary fuels	MJ	0.00E+00	0*	0*	0*	0*	0*
Use of renewable secondary fuels	MJ	0.00E+00	0*	0*	0*	0*	0*
Waste categories	Unit	Total	Manufacturing	Distribution	Installation	Use	End of Life
Hazardous waste disposed	kg	1.07E+00	9.14E-01	0*	0*	2.25E-02	1.36E-01
Non hazardous waste disposed	kg	2.49E+01	4.63E-01	0*	3.08E-03	2.45E+01	0*
Radioactive waste disposed	kg	3.62E-01	7.76E-04	0*	0*	3.61E-01	0*
Other environmental information	Unit	Total	Manufacturing	Distribution	Installation	Use	End of Life
Materials for recycling	kg	4.32E-02	7.69E-03	0*	2.42E-02	0*	1.12E-02
Components for reuse	kg	0.00E+00	0*	0*	0*	0*	0*
Materials for energy recovery	kg	7.34E-03	0*	0*	0*	0*	7.34E-03
Exported Energy	MJ	7.37E-05	6.93E-06	0*	6.68E-05	0*	0*

* represents less than 0.01% of the total life cycle of the reference flow

Life cycle assessment performed with EIME version EIME v5.9.3, database version 2016-11 in compliance with ISO14044.

The use phase is the life cycle phase which has the greatest impact on the majority of environmental indicators (based on compulsory indicators).

ENVPEP2110004_V1 - Product Environmental Profile - ODACE COMBI FLUSH PIN EARTH SO + USB C

Please note that the values given above are only valid within the context specified and cannot be used directly to draw up the environmental assessment of an installation.

Registration number	ENVPEP2110004_V1	Drafting rules	PCR-ed3-EN-2015 04 02
Date of issue	12/2021	Supplemented by	PSR-0005-ed2-EN-2016 03 29
Validity period	5 years	Information and reference documents	www.pep-ecopassport.org

Independent verification of the declaration and data

Internal X External

The elements of the present PEP cannot be compared with elements from another program.

Document in compliance with ISO 14021:2016 « Environmental labels and declarations - Self-declared environmental claims (Type II environmental labelling) »

Schneider Electric Industries SAS

Country Customer Care Center http://www.schneider-electric.com/contact

35, rue Joseph Monier

CS 30323

F- 92506 Rueil Malmaison Cedex RCS Nanterre 954 503 439 Capital social 896 313 776 €

www.schneider-electric.com

ENVPEP2110004_V1

Published by Schneider Electric

© 2019 - Schneider Electric - All rights reserved

12/2021