
Product Environmental Profile

AP Line Paralleling Module 500-690V

ATV600/900 Altivar Process Modular Liquid Cooled 132kW...2600kW (200HP...2600HP), 380V...690V



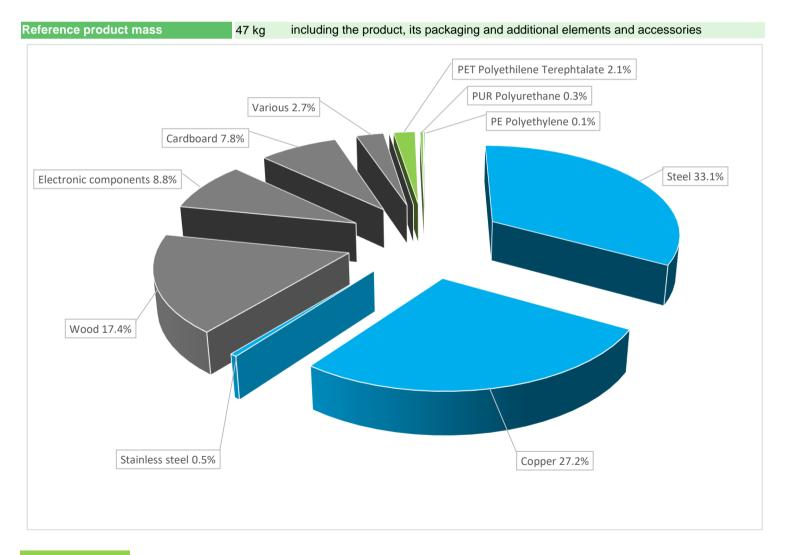






Representative product	AP Line Paralleling Module 500-690V - APM1L0LPMY6					
Description of the product	The main function of the Altivar Process product range is the speed control and variation of a synchronous, asynchronous or reluctance electric motor for fluid management and industrial applications. The Line Paralleling Module is a Module to be integrated into a Drive System by a Certified Partner.					
Description of the range	ATV600/900 Altivar Process Modular Liquid Cooled 132kW2600kW (200HP2600HP), 380V690V The environmental impacts of this referenced product are representative of the impacts of the other products of the range which are developed with a similar technology.					
Functional unit	To adapt the speed and torque of synchronous, asynchronous or reluctance motor to the machine's operating point. Calculation of the environmental impacts is based on 10 years of product service lifetime. The usage profile taken into account is 73% uptime in use phase at 80% loading rate and 27% uptime in stand by phase.					

Constituent materials



Plastics 2.5%

Metals 60.8%

Others 36.7%

Substance assessment

Products of this range are designed in conformity with the requirements of the RoHS directive (European Directive 2011/65/EU of 8 June 2011) and do not contain, or only contain in the authorised proportions, lead, mercury, cadmium, hexavalent chromium or flame retardants (polybrominated biphenyls - PBB, polybrominated diphenyl ethers - PBDE) as mentioned in the Directive

Details of ROHS and REACH substances information are available on the Schneider-Electric Green Premium website

http://www2.schneider-electric.com/sites/corporate/en/products-services/green-premium/green-premium.page

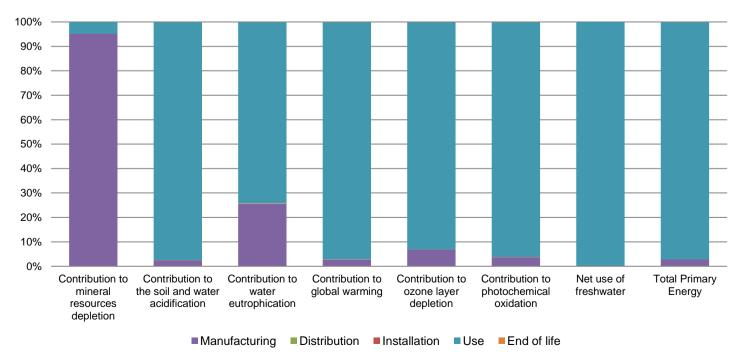
(19) Additional environmental information

The AP Line Paralleling Module 500-690V presents the following relevent environmental aspects								
Design	The variable speed drive can achieve up to 50% energy saving by optimising the operating cycles of the machines used for fluid applications with Altivar Process. Optimized installation of the Module into a Cabinet by a Certified Partner, Standardized Kits for Accessories and Options.							
Manufacturing	Manufactured at a Schneider Electric production site ISO14001 certified							
	Weight and volume of the packaging optimized, based on the European Union's packaging directive							
Distribution	Packaging weight is 14 kg, consisting of Wood (59.2%), Cardboard (26.8%), Silica (9.4%), Steel (3.3%), PU Foam (0.9%), PE film (0.4%)							
	Product distribution optimised by setting up local distribution centres							
Installation	The product does not require any installation operation.							
Use	The product does not require special maintenance operations.							
	End of life optimized to decrease the amount of waste and allow recovery of the product components and materials							
	This product contains Cables (2145g) that should be separated from the stream of waste so as to optimize end-of-life treatment.							
End of life	The location of these components and other recommendations are given in the End of Life Instruction document which is available on the Schneider-Electric Green Premium website							
	http://www2.schneider-electric.com/sites/corporate/en/products-services/green-premium/green-premium.page							
	Based on "ECO'DEEE recyclability and recoverability calculation method" Recyclability potential: 79% (version V1, 20 Sep. 2008 presented to the French Agency for Environment and Energy Management: ADEME).							



Reference life time	10 years						
Product category	Other equipments - Active product						
Installation elements	No special components needed						
Use scenario	The product is in active phase 73% of the time at 80% loading rate with a power use of 300W and in stand- by phase 27% of the time with no power use, for 10 years.						
Geographical representativeness	Europe						
Technological representativeness	The main function of the Altivar Process product range is the speed control and variation of a synchronous, asynchronous or reluctance electric motor for fluid management and industrial applications. The Line Paralleling Module is a Module to be integrated into a Drive System by a Certified Partner.						
	Manufacturing	Installation	Use	End of life			
Energy model used	Energy model used: China (SWD)	Electricity grid mix; AC; consumption mix, at consumer; < 1kV; EU-27	Electricity grid mix; AC; consumption mix, at consumer; < 1kV; EU-27	Electricity grid mix; AC; consumption mix, at consumer; < 1kV; EU-27			

Compulsory indicators	AP Line Paralleling Module 500-690V - APM1L0LPMY6						
Impact indicators	Unit	Total	Manufacturing	Distribution	Installation	Use	End of Life
Contribution to mineral resources depletion	kg Sb eq	1.70E-02	1.62E-02	0*	0*	8.17E-04	0*
Contribution to the soil and water acidification	kg SO ₂ eq	4.02E+01	9.89E-01	2.77E-02	5.89E-03	3.92E+01	1.08E-02
Contribution to water eutrophication	kg PO ₄ ³⁻ eq	3.20E+00	8.21E-01	6.38E-03	2.79E-03	2.37E+00	2.80E-03
Contribution to global warming	kg CO ₂ eq	9.69E+03	2.69E+02	6.06E+00	9.14E+00	9.40E+03	5.24E+00
Contribution to ozone layer depletion	kg CFC11 eq	6.58E-04	4.49E-05	0*	0*	6.12E-04	2.90E-07
Contribution to photochemical oxidation	kg C ₂ H ₄ eq	2.24E+00	8.23E-02	1.98E-03	2.13E-03	2.15E+00	1.17E-03
Resources use	Unit	Total	Manufacturing	Distribution	Installation	Use	End of Life
Net use of freshwater	m3	3.41E+04	0*	0*	0*	3.41E+04	0*
Total Primary Energy	MJ	1.93E+05	5.43E+03	8.57E+01	0*	1.88E+05	5.76E+01



Optional indicators	AP Line Paralleling Module 500-690V - APM1L0LPMY6						
Impact indicators	Unit	Total	Manufacturing	Distribution	Installation	Use	End of Life
Contribution to fossil resources depletion	MJ	1.10E+05	3.28E+03	8.52E+01	1.27E+01	1.07E+05	4.38E+01
Contribution to air pollution	m³	4.37E+05	3.13E+04	2.58E+02	2.24E+02	4.05E+05	3.93E+02
Contribution to water pollution	m³	4.25E+05	3.29E+04	9.97E+02	1.42E+02	3.88E+05	2.69E+03
Resources use	Unit	Total	Manufacturing	Distribution	Installation	Use	End of Life
Use of secondary material	kg	2.07E+01	2.07E+01	0*	0*	0*	0*
Total use of renewable primary energy resources	MJ	2.41E+04	2.08E+02	0*	0*	2.39E+04	0*
Total use of non-renewable primary energy resources	MJ	1.69E+05	5.22E+03	8.56E+01	0*	1.64E+05	5.76E+01
Use of renewable primary energy excluding renewable primary energy used as raw material	MJ	2.39E+04	2.27E+01	0*	0*	2.39E+04	0*
Use of renewable primary energy resources used as raw material	MJ	1.85E+02	1.85E+02	0*	0*	0*	0*
Use of non renewable primary energy excluding non renewable primary energy used as raw material	MJ	1.69E+05	5.14E+03	8.56E+01	0*	1.64E+05	5.76E+01
Use of non renewable primary energy resources used as raw material	MJ	8.15E+01	8.15E+01	0*	0*	0*	0*
Use of non renewable secondary fuels	MJ	0.00E+00	0*	0*	0*	0*	0*
Use of renewable secondary fuels	MJ	0.00E+00	0*	0*	0*	0*	0*
Waste categories	Unit	Total	Manufacturing	Distribution	Installation	Use	End of Life
Hazardous waste disposed	kg	7.20E+02	6.72E+02	0*	0*	4.90E+00	4.33E+01
Non hazardous waste disposed	kg	3.52E+04	9.80E+01	0*	7.47E+00	3.50E+04	0*
Radioactive waste disposed	kg	2.34E+01	4.10E-02	0*	0*	2.34E+01	0*
Other environmental information	Unit	Total	Manufacturing	Distribution	Installation	Use	End of Life
Materials for recycling	kg	3.76E+01	3.67E+00	0*	7.30E+00	0*	2.66E+01
Components for reuse	kg	0.00E+00	0*	0*	0*	0*	0*
Materials for energy recovery	kg	4.96E-02	0*	0*	0*	0*	4.96E-02
Exported Energy	MJ	5.71E+00	5.37E-01	0*	5.17E+00	0*	0*

^{*} represents less than 0.01% of the total life cycle of the reference flow

Life cycle assessment performed with EIME version EIME v5.9.1, database version 2016-11 in compliance with ISO14044.

The use phase is the life cycle phase which has the greatest impact on the majority of environmental indicators (based on compulsory indicators).

According to this environmental analysis, proportionality rules may be used to evaluate the impacts of other products of this range.

Depending on the impact analysis, the environmental indicators (without RMD) of other products in this family may be proportional extrapolated by energy consumption values. For RMD, impact may be proportional extrapolated by mass of the product.

Please note that the values given above are only valid within the context specified and cannot be used directly to draw up the environmental assessment of an installation.

Registration number ENVPEP2009005_V1 Drafting rules PCR-ed3-EN-2015 04 02

Date of issue 02/2021

Validity period 5 years Information and reference documents www.pep-ecopassport.org

Independent verification of the declaration and data

Internal X External

The elements of the present PEP cannot be compared with elements from another program.

Document in compliance with ISO 14021:2016 « Environmental labels and declarations - Self-declared environmental claims (Type II

environmental labelling) »

Schneider Electric Industries SAS

Country Customer Care Center https://www.schneider-electric.com/contact

35, rue Joseph Monier

CS 30323

F- 92506 Rueil Malmaison Cedex

RCS Nanterre 954 503 439 Capital social 896 313 776 €

www.schneider-electric.com

Published by Schneider Electric

ENVPEP2009005_V1 © 2021 - Schneider E

© 2021 - Schneider Electric – All rights reserved 02/2021