
Product Environmental Profile

CONSOLIDATION BOX

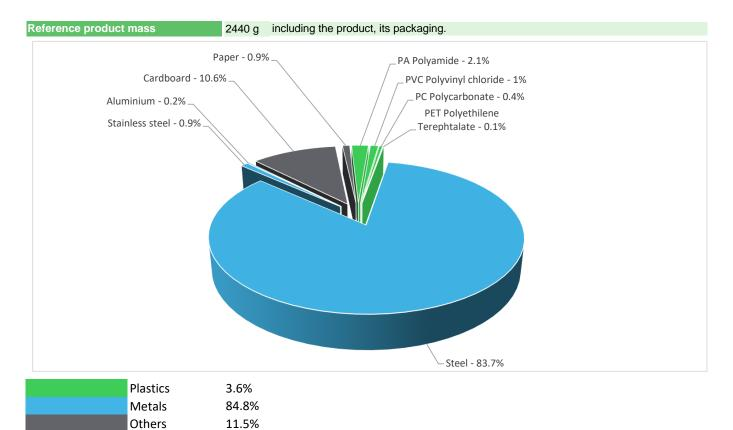




ار General mormation						
Representative product	CONSOLIDATION BOX - VDIM61112B					
Description of the product	The main function of Actassi consolidation box is to provide new mode of cabling infrastructure for system.					
Functional unit	To provide new mode of cabling infrastructure for system. It has been developed to ease the installation either in ceiling or in technical floor with same compatibility components like Wireless access points, IP cameras, building automation control devices are now directly connected using plug terminated links. These links are connected to a consolidation point for 20 years with a protection class IP31 in accordance with the standard IEC 60529.					

Constituent materials

Conoral informatio



Substance assessment

Products of this range are designed in conformity with the requirements of the RoHS directive (European Directive 2011/65/EU of 2 January 2013, amended in March 2015, 2015/863/EU and in November 2017, 2017/2102/EU) and do not contain, or only contain in the authorised proportions, lead, mercury, cadmium, hexavalent chromium or flame retardants (polybrominated biphenyls - PBB, polybrominated diphenyl ethers – PBDE), Bis (2-ethylhexyl)phthalate - DEHP, Benzyl butyl phthalate– BBP, Dibutyl phthalate - DBP, Diisobutyl phthalate - DIBP) as mentioned in the Directive.

Details of ROHS and REACH substances information are available on the Schneider-Electric Green Premium website http://www2.schneider-electric.com/sites/corporate/en/products-services/green-premium/green-premium.page

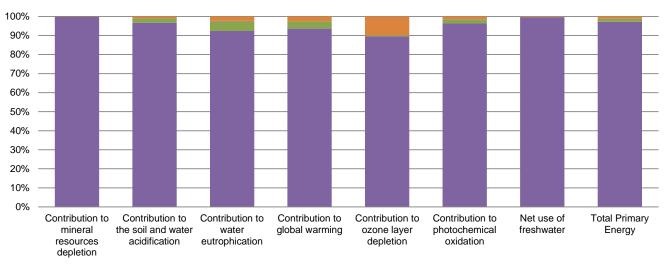
Additional environmental information

	The CONSOLIDATION BOX presents the following relevent environmental aspects				
Manufacturing	Manufactured at a Schneider Electric production site ISO14001 certified				
	Weight and volume of the packaging optimized, based on the European Union's packaging directive				
Distribution Packaging weight is 280.7 g, consisting of cardboard (92.62%), paper (6.76%), PET (0.62%)					
	Product distribution optimised by setting up local distribution centres				
Installation	The product does not require special installation procedure and requires little to no energy to install. The disposal of the packaging materials is accounted during the installation phase (including transport to disposal).				
Use	The product does not require special maintenance operations.				
	End of life optimized to decrease the amount of waste and allow recovery of the product components and materials				
End of life	No special end-of-life treatment required. According to countries' practices this product can enter the usual end-of-life treatment process.				
	Based on "ECO'DEEE recyclability and recoverability calculation method" Recyclability potential: 90% Based on "ECO'DEEE recyclability and recoverability calculation method" (version V1, 20 Sep. 2008 presented to the French Agency for Environment and Energy Management: ADEME).				

O Environmental impacts

Reference life time	20 years					
Product category	Unequipped enclosures and cabinets					
Installation elements	No special components needed					
Use scenario	Non applicable for unequipped enclosures and cabinets					
Geographical representativeness	Europe					
Technological representativeness	The Modules of Technologies such as material production, manufacturing process and transport technology used in this PEP analysis (LCA-EIME in this case) are Similar and representative of the actual type of technologies used to make the product in production.					
	Manufacturing	Installation	Use	End of life		
Energy model used	Manufacturing plant: RUSUN Technology (Asia) Limited, China	Electricity grid mix; AC; consumption mix, at consumer; < 1kV; EU-27	Electricity grid mix; AC; consumption mix, at consumer; < 1kV; EU-27	Electricity grid mix; AC; consumption mix, at consumer; < 1kV; EU-27		

Compulsory indicators	CONSOLIDATION BOX - VDIM61112B						
Impact indicators	Unit	Total	Manufacturing	Distribution	Installation	Use	End of Life
Contribution to mineral resources depletion	kg Sb eq	2.01E-05	2.00E-05	1.26E-08	0*	0*	6.42E-09
Contribution to the soil and water acidification	kg SO ₂ eq	6.40E-02	6.18E-02	1.44E-03	6.33E-05	0*	6.23E-04
Contribution to water eutrophication	kg PO ₄ ³⁻ eq	6.48E-03	5.98E-03	3.31E-04	1.54E-05	0*	1.49E-04
Contribution to global warming	kg CO ₂ eq	8.51E+00	7.97E+00	3.15E-01	1.52E-02	0*	2.14E-01
Contribution to ozone layer depletion	kg CFC11 eq	1.31E-07	1.17E-07	6.38E-10	3.24E-11	0*	1.30E-08
Contribution to photochemical oxidation	kg C_2H_4 eq	4.73E-03	4.56E-03	1.03E-04	4.73E-06	0*	6.73E-05
Resources use	Unit	Total	Manufacturing	Distribution	Installation	Use	End of Life
Net use of freshwater	m3	8.64E-02	8.61E-02	2.82E-05	0*	0*	2.51E-04
Total Primary Energy	MJ	2.73E+02	2.65E+02	4.45E+00	1.98E-01	0*	3.13E+00



■ Manufacturing ■ Distribution ■ Installation ■ Use ■ End of life

Optional indicators		CONSOLIDA	TION BOX - VDI	M61112B			
Impact indicators	Unit	Total	Manufacturing	Distribution	Installation	Use	End of Life
Contribution to fossil resources depletion	MJ	8.60E+01	7.88E+01	4.42E+00	1.97E-01	0*	2.51E+00
Contribution to air pollution	m³	1.27E+03	1.23E+03	1.34E+01	6.06E-01	0*	2.22E+01
Contribution to water pollution	m³	4.06E+02	3.28E+02	5.18E+01	2.30E+00	0*	2.40E+01
Resources use	Unit	Total	Manufacturing	Distribution	Installation	Use	End of Life
Use of secondary material	kg	7.91E-01	7.91E-01	0*	0*	0*	0*
Total use of renewable primary energy resources	MJ	5.98E+00	5.97E+00	5.93E-03	0*	0*	3.51E-03
Total use of non-renewable primary energy resources	MJ	2.67E+02	2.59E+02	4.45E+00	1.98E-01	0*	3.13E+00
Use of renewable primary energy excluding renewable primary energy used as raw material	MJ	4.57E-01	4.47E-01	5.93E-03	3.08E-04	0*	3.51E-03
Use of renewable primary energy resources used as raw material	MJ	5.52E+00	5.52E+00	0*	0*	0*	0*
Use of non renewable primary energy excluding non renewable primary energy used as raw material	MJ	2.65E+02	2.57E+02	4.45E+00	1.98E-01	0*	3.13E+00
Use of non renewable primary energy resources used as raw material	MJ	2.33E+00	2.33E+00	0*	0*	0*	0*
Use of non renewable secondary fuels	MJ	0.00E+00	0*	0*	0*	0*	0*
Use of renewable secondary fuels	MJ	0.00E+00	0*	0*	0*	0*	0*
Waste categories	Unit	Total	Manufacturing	Distribution	Installation	Use	End of Life
Hazardous waste disposed	kg	3.69E+00	1.31E+00	0*	0*	0*	2.38E+00
Non hazardous waste disposed	kg	6.74E-01	6.51E-01	1.12E-02	2.05E-03	0*	9.66E-03
Radioactive waste disposed	kg	4.44E-04	4.20E-04	7.97E-06	4.05E-07	0*	1.48E-05
Other environmental information	Unit	Total	Manufacturing	Distribution	Installation	Use	End of Life
Materials for recycling	kg	2.47E+00	2.42E-01	0*	2.78E-01	0*	1.95E+00
Components for reuse	kg	0.00E+00	0*	0*	0*	0*	0*
Materials for energy recovery	kg	4.35E-03	0*	0*	0*	0*	4.35E-03
Exported Energy	MJ	8.83E-04	8.35E-05	0*	7.99E-04	0*	0*

* represents less than 0.01% of the total life cycle of the reference flow

Life cycle assessment performed with EIME version EIME v5.8.1, database version 2016-11 in compliance with ISO14044.

The manufacturing phase is the life cycle phase which has the greatest impact on the majority of environmental indicators (based on compulsory indicators).

ENVPEP2001029_V1 - Product Environmental Profile - CONSOLIDATION BOX

Please note that the values given above are only valid within the context specified and cannot be used directly to draw up the environmental assessment of an installation.

Registration number	ENVPEP2001029_V1	Drafting rules	PCR-ed3-EN-2015 04 02
Date of issue	05/2020	Supplemented by	PSR-0005-ed2-EN-2016 03 29
Validity period	5 years	Information and reference documents	www.pep-ecopassport.org

Independent verification of the declaration and data

Internal X External

The elements of the present PEP cannot be compared with elements from another program.

Document in compliance with ISO 14021:2016 « Environmental labels and declarations - Self-declared environmental claims (Type II environmental labelling) »

Schneider Electric Industries SAS Country Customer Care Center http://www.schneider-electric.com/contact 35, rue Joseph Monier

CS 30323

F- 92506 Rueil Malmaison Cedex RCS Nanterre 954 503 439 Capital social 896 313 776 €

www.schneider-electric.com

ENVPEP2001029_V1

Published by Schneider Electric

 $\ensuremath{\textcircled{O}}$ 2019 - Schneider Electric – All rights reserved

05/2020